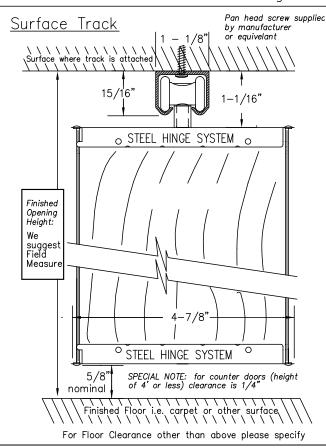
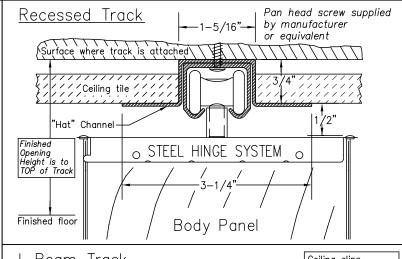
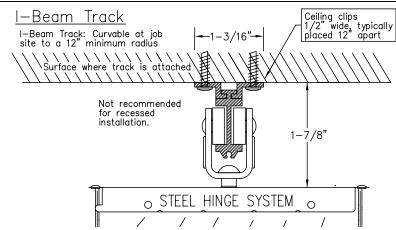
Series 240

Page 1 of 2

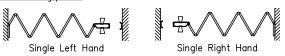
SHOP DRAWINGS

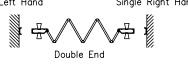






Door Types

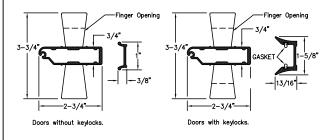




Pair Pair

Direction of mounting panel (jamb) varies based on door construction. Consult factory for specific information.

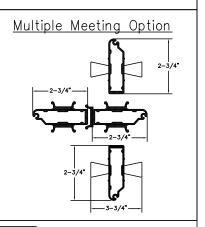
<u>Lead Post, Jamb Mouldings & Handle</u>



Sliding Jamb Option Edge of step considered to be finished opening Stop by Others Stop by Others Pocket Depth: 1-1/4" per foot of door plus 7" Assume, single end door with no intermediate posts.

Mounting Panel backing by others 1-3/4" Mounting Panel (Jamb)

Direction of mounting panel (jamb) varies based on door construction.
Consult factory for specific information.



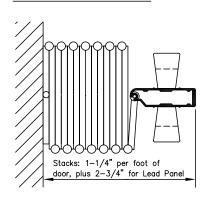
THESE SPECIFICATIONS ARE SUBJECT TO CHANGE WITHOUT NOTICE

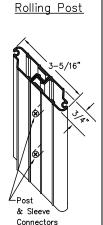
Series 240

Page 2 of 2

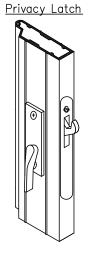
SHOP DRAWINGS

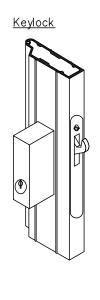
Stack Dimensions

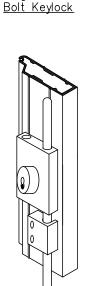




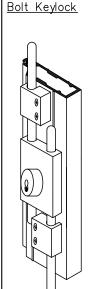
Intermediate







Single Cremone



Double Cremone

<u>INFORMATION</u>

Width Height

Panels
Panel Connector
Hinge System
Wheels
Track

Recessed Channel/

"Hat" Channel

Lead, Intermediate and Jamb

Latch Header Door Weight Custom made to any width

Vinyl lam custom made to 12' −1"

Hardwood veneer custom made to 10' -1"
Natural hardwood or vinyl-lam on MDF core

Extruded Vinyl: White, Brown or Sand

Steel: Dark Bronze or Clear

Ball bearing nylon wheels on steel axles Aluminum (straight or curvable):

Dark bronze or Clear

Aluminum (straight only): White

Aluminum: White, Brown or Sand Coordinated with panel connector

Deadlatch with thumb turn two sides

Constructions Details by Others

Height Average Weight
6'-8" 10lbs. Per lineal foot
8'-1" 12lbs. Per lineal foot
10'-1" 15lbs. Per lineal foot

12'-1" 18lbs. Per lineal foot

See Woodfold Accordion Door brochure for additional details

Catch/Lock Options

Magnet with strike plate

Privacy Latch Deadlatch with thumb turn one side
Springlatch Springlatch with thumb turn two sides

Keylock 1 Side Deadlatch with thumb turn one side, keylock one side

Keylock 2 Side Deadlatch with keylock two sides
Single Cremone Single cremone bolt with keylock
Double Cremone Double cremone bolt with keylock

Locking or non locking

Other Keyed Options Keyed alike, custom keyed, construction core Contact manufacture for more details

lob Name:	Architects Acceptance
lob Location:	
Supplier:	

	Qty.	Single End/Double End	Left or Right Stack	Width X Height	Finish/Color	Comments
İ						
İ						

Footbolts

THESE SPECIFICATIONS ARE SUBJECT TO CHANGE WITHOUT NOTICE

Woodfold Manufacturing. Inc. P.O. Box 346 Forest Grove, OR. 97116 http://www.woodfold.com

Phone: 503-357-7181 Fax: 503-357-7185 240 SD 3/00